Welcome to the 13th Annual Southern Colorado Economic Forum

University of Colorado at Colorado Springs and the College of Business and Administration

October 30, 2009





Objectives

- Stability and Recovery
- Flight to Suburbia
- Forecast
- Call to Action





Stability and Recovery





Estimated Impact of the Military

•	Direct Jobs	42,000
		,

•	Indirect/In	iduced J	Jobs	54,000
				,

 Local Taxes 	\$65-75 million
---------------------------------	-----------------

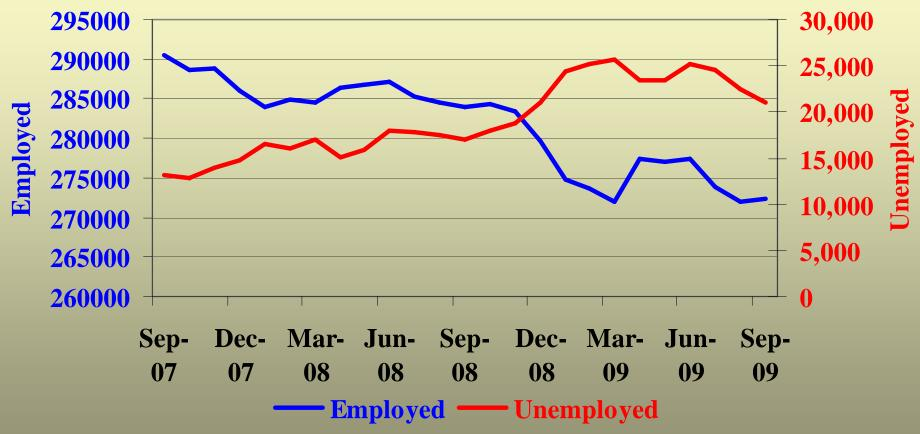
- Share of Local GDP 20%
- Number of Rent Housing 12,600
- Number Who Purchase Housing 18,900

Source: Greater Colorado Springs Chamber of Commerce and Southern Colorado Economic Forum





El Paso County Employment Trends

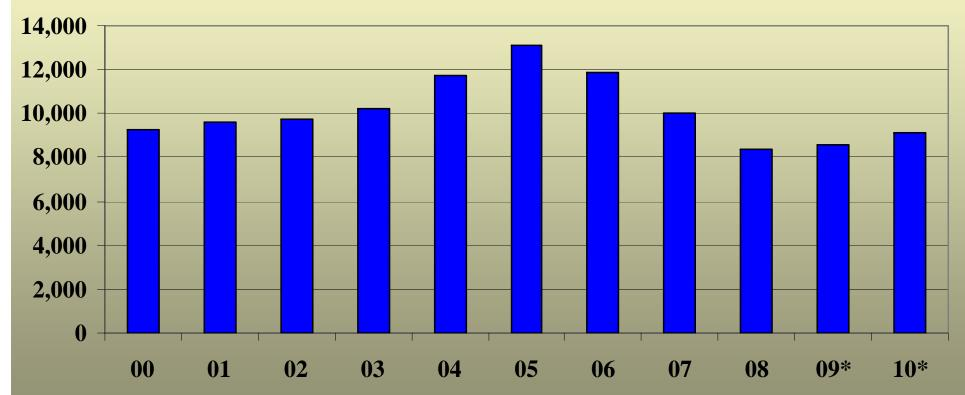


Source: Colorado LMI





Sales of Single Family Homes in the Pikes Peak Region

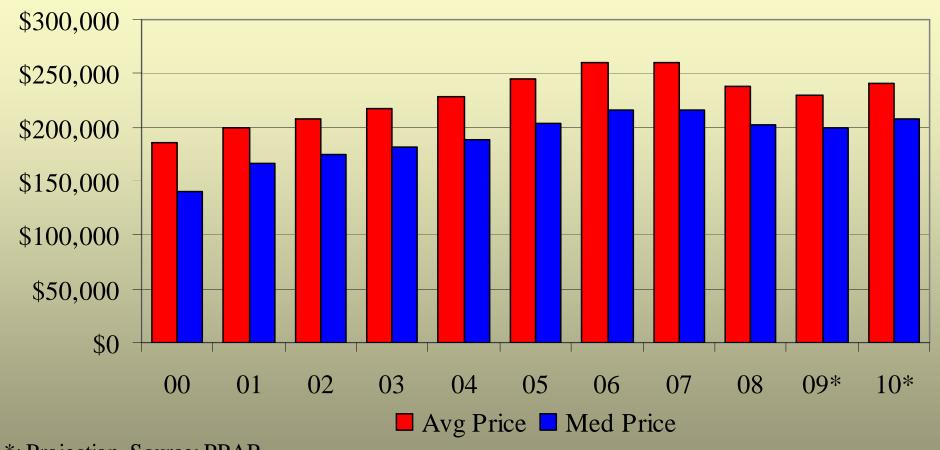


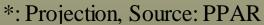






Pikes Peak Region Home Prices

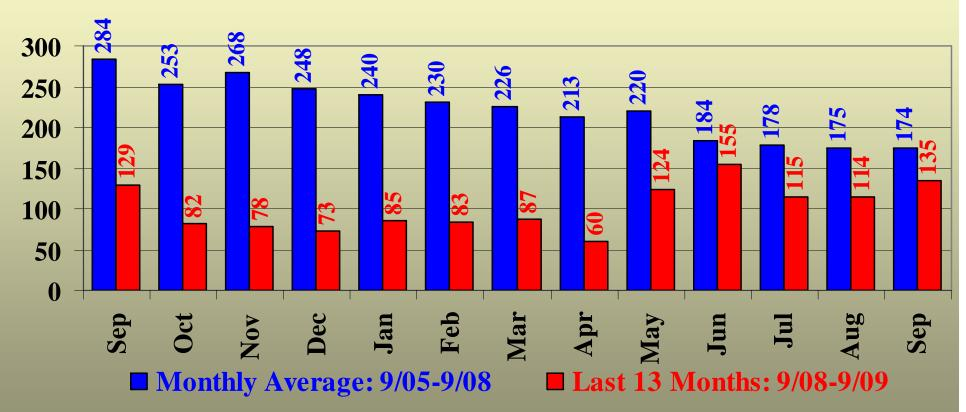








Seasonally Adjusted Single Family Building Permits in El Paso County

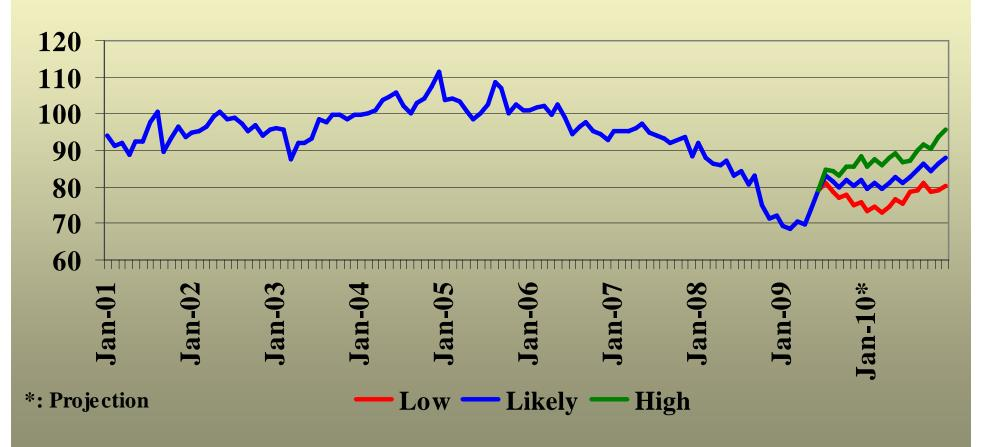


Source: Pikes Peak Rgl Bldg Dept, and UCCS Southern Colorado Economic Forum





Business Conditions Index: El Paso County





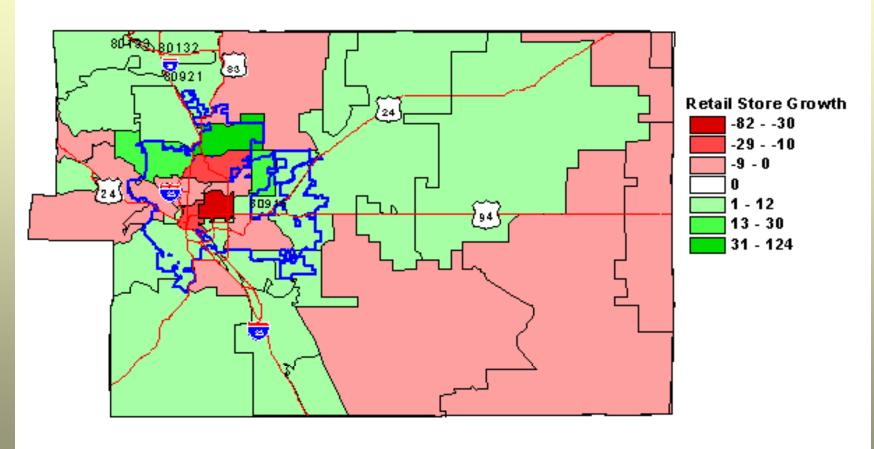


The Flight to Suburbia





Growth in Retail Stores by Zip Code: 1998-2005

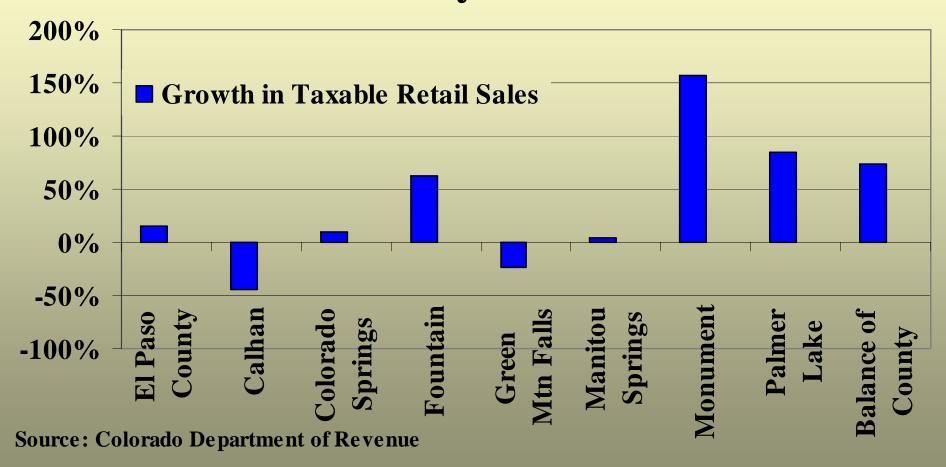


Exception Enclaves, Colorado Springs is Defined by Blue Blorder (Census 2000)





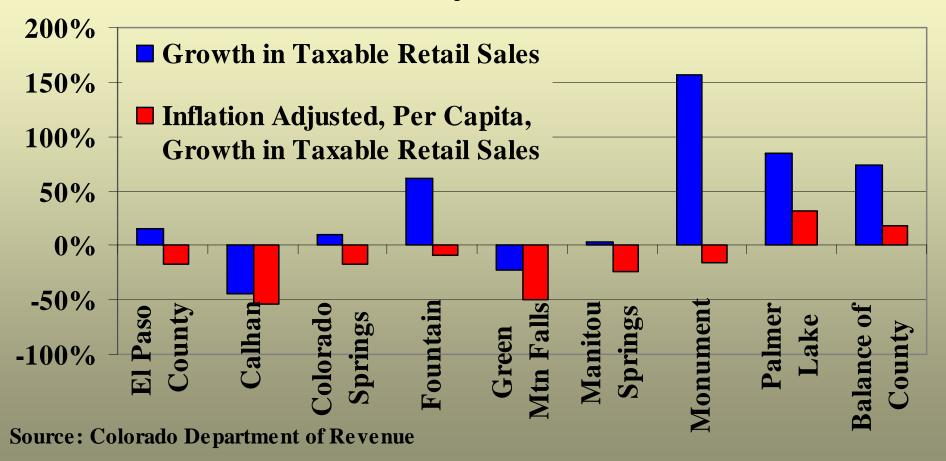
Taxable Retail Sales Growth in El Paso County: 2000-2008







Taxable Retail Sales Growth in El Paso County: 2000-2008







The Flight to Suburbia and Colorado Springs' Lost Tax Revenue

• Estimated Property Taxes Lost

\$3,000,000

- Share of Taxable Retail Sales
 - Q1 2000

91.7%

- Q1 2009

86.7%

- El Paso County Taxable Retail Sales
 - **2000** \$5.367 billion
 - 2008 \$6.846 billion
- General Sales Tax Revenues to Suburbia
 - -.02*(\$6.846-5.367) = \$29,580,000 "lost" sales tax revenue
- Estimated Total "Lost" Taxes

\$32,580,000

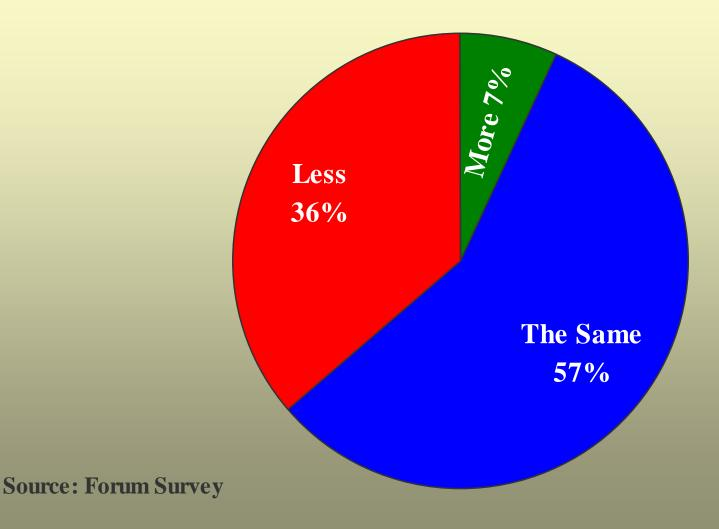
• City Projected Budget Shortfall for 2009

\$40,000,000





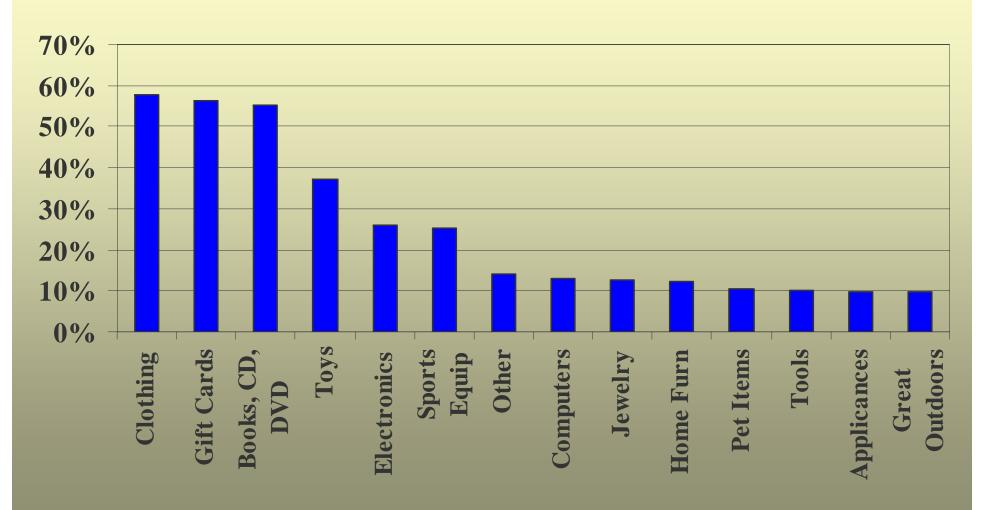
Holiday Spending Plans: 2009 v 2008







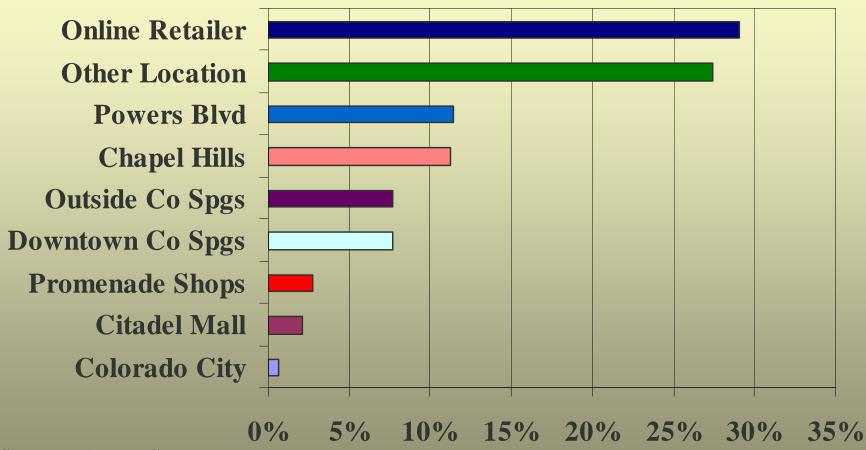
Likely Holiday Purchase Items

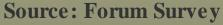






Likely Holiday Purchase Locations









The Forum's Forecast





Projections for El Paso County

	2009	2010
Population Growth	1.8%	2.9%
Unemployment Rate	7.9%	7.0%
Non-Agricultural Employment	-3.6%	1.2%
Total Wages and Salaries	-1.3%	1.8%
Average Wages and Salaries	1.0%	2.4%





Projections for El Paso County

	2009	2010
Personal Income	-3.8%	1.5%
Per Capita Personal Income	1.0%	1.0%
Retail Trade	-8.5%	2.0%
Single Family Housing Permits	-18.9%	25.0%
Non-Residential Construction	-26.2%	3.0%





The Call for Action

- Introspection
- Economic Development
- Economic Base and Diversification
- Rebuild Public Trust of Local Government
- Correct the Tax Structure





Introspection

- Dream City 2020
- Operation 60ThirtyFive
- Quality of Life Report
- Sustainable Funding Committee
- Southern Colorado Economic Forum/Pikes Peak Workforce Center
- Others





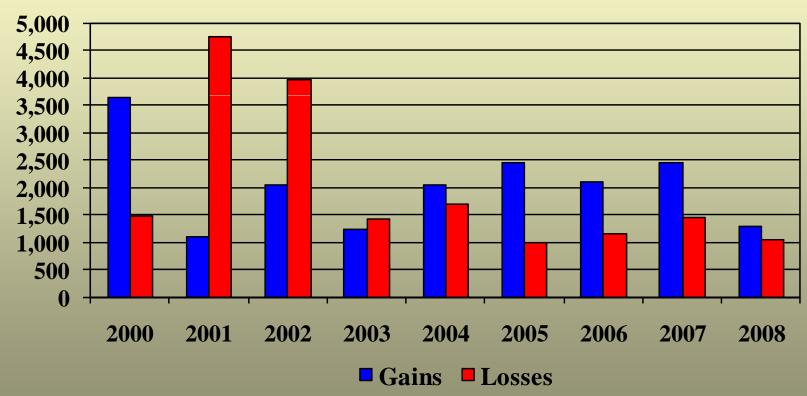
Economic Development

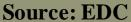
- Integrated
- Comprehensive
- Regional





Primary Job Announcements by the Greater Colorado Springs EDC

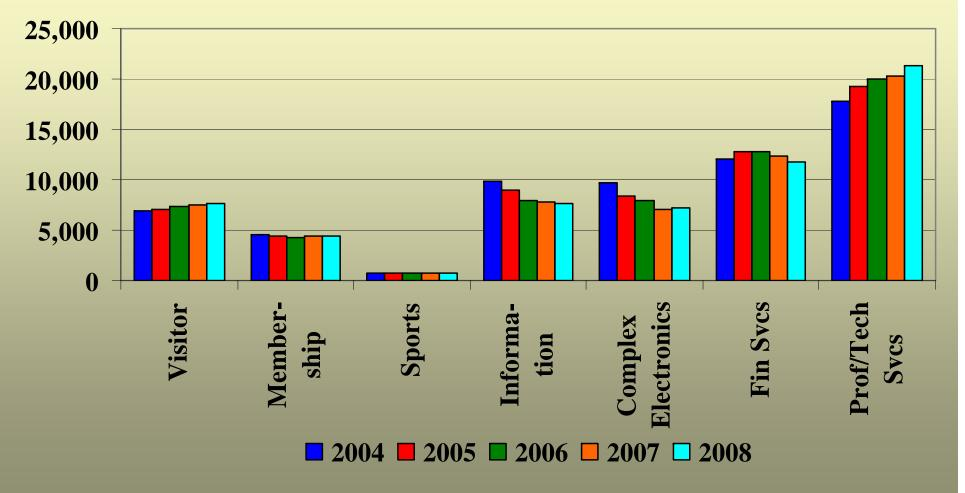








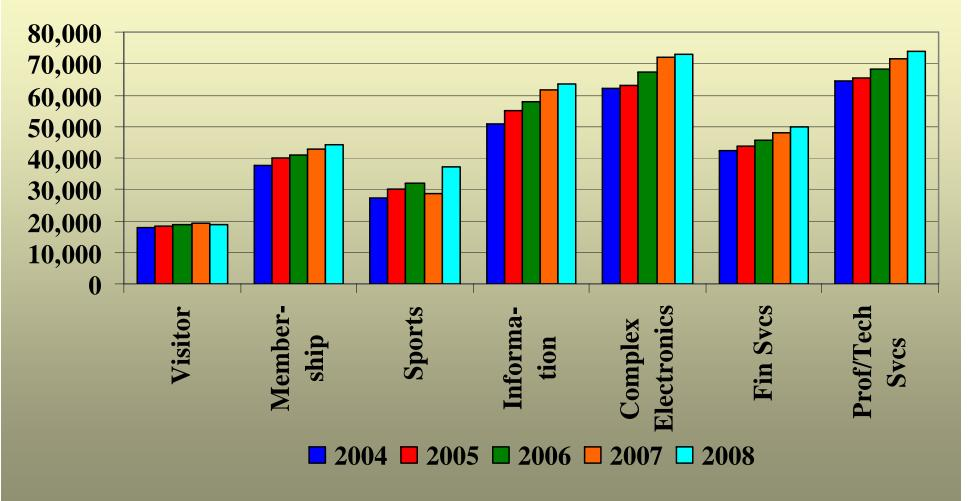
Cluster Industries Employment







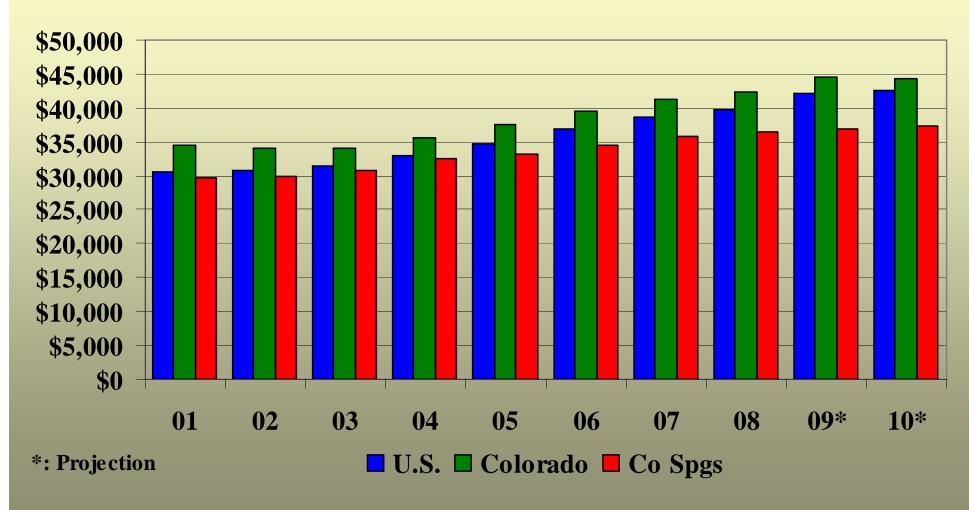
Cluster Industries Annual Wage







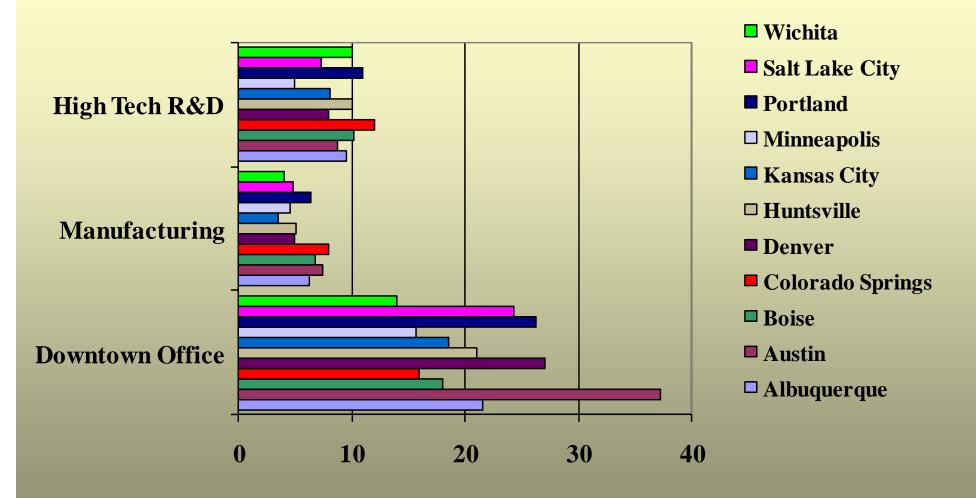
Per Capita Income







Comparative Rents per Sq. Ft.



Source: NAI Global





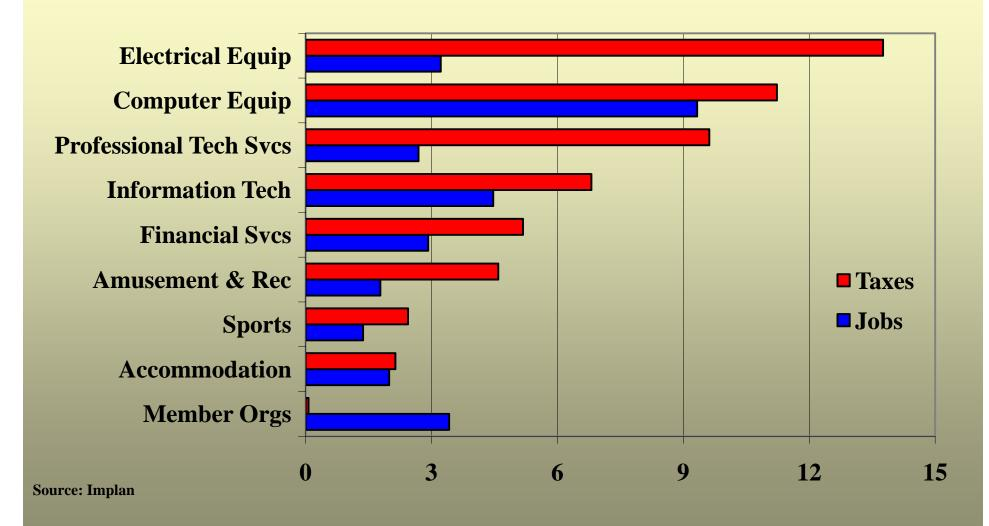
Diversification Should Achieve

- Stable job growth
- Higher incomes
- Reduced unemployment rates
- Tax revenues to support government services





Sector Multipliers in El Paso County







Public Trust

- Survey the public to determine what services are essential vs. those considered non-essential
- Implement the recommendations of the SFC
- Consider other methods to budget
 - Zero Based or Budgeting for Outcomes to demonstrate 100% transparency
- Demonstrate efficiency in use of public funds
 - More than just per capita difference among Front Range communities or other benchmark cities
 - Data Envelopment Analysis (DEA)/Frontier
 Analysis





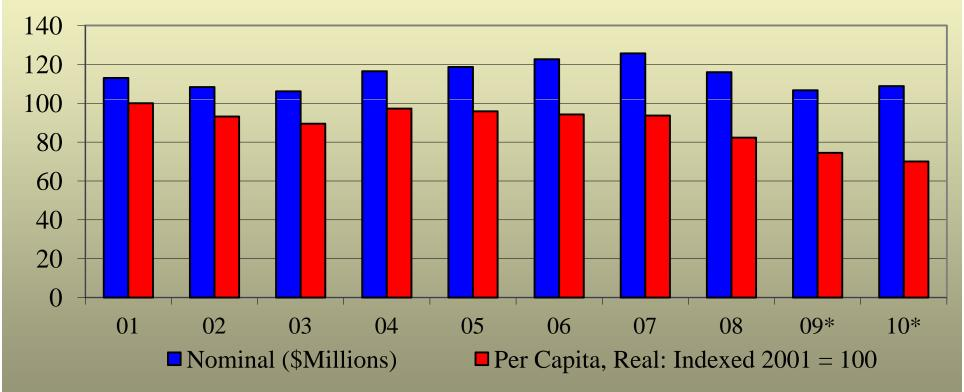
Improve the Tax Structure

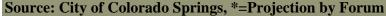
- Work to eliminate conflicts among Gallagher, TABOR, Amendment 23 and other issues that reduce efficiency
 - Long-Term Fiscal Stability Commission
- Simplify and make the tax system transparent and balanced
- Remember citizens have approved dedicated use taxes with sunset provisions that can be extended by a vote





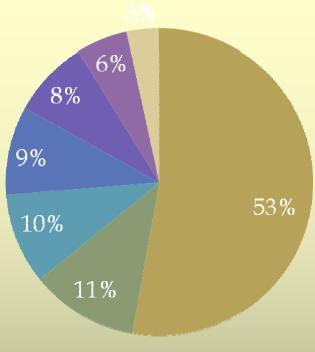
Colorado Springs Nominal and Real Per Capita Sales Tax Revenues











- Sales & Use
- PILT
- Charge for Services
- Property Tax
- Intergovernmental
- Other
- Fines, Forfeit, Penalties

- Heavy reliance on sales tax
- Little reliance on property tax
- One legged stool
- Problem with sales tax
 - Declining nationally (state and municipalities having difficulties balancing budgets)
 - Consumption based tax
 - Generally not based on services
 - Services expenditures rising faster than goods
 - Population is aging older adults spend less
 - Retailers are moving outside city limits (leakage)
 - E-commerce





	Boulder	Denver City/County	Colorado Springs	Fort Collins	Pueblo
Mill Levy					
County	23.067	27.126	7.748	22.395	31.195
City	9.841		4.944	9.797	15.633
Library			3.54	3	
Water Conservancy	1		.943	1	.943
School Districts	39.113	39.657	(24.301-60.216)	47.989	(37.966-40.804)
Fire Districts			(0-12.423)		
Metro Districts			(0-53)		
Sanitation			(0-4.5)		
Special Improvement			(1-51)		
Water			(.532-14.437)		
Water & Sanitation			(4.0001-25.517)		
Health District				2.167	
Pest Control				.142	
Total	73.021	66.783	?	86.49	(84.737 – 88.575)
Occupational Privilege		\$5.00/\$5.75			
Telephone		\$1.12			

What's Hot? Updates from the Local Aerospace and Renewable Energy Sectors

- Larry Fortner, Major General (Ret) USAF
- Mona Newton, Central Regional Representative, Governor's Energy Office



